
CTTI HABP/VABP Pilot Study Planning Meeting February 24, 2015 Pamela Tenaerts, MD, MBA Executive Director, CTTI

CLINICAL TRIALS TRANSFORMATION INITIATIVE

Clinical trials in crisis







Addressing This Need



To identify and promote practices that will increase the quality and efficiency of clinical trials

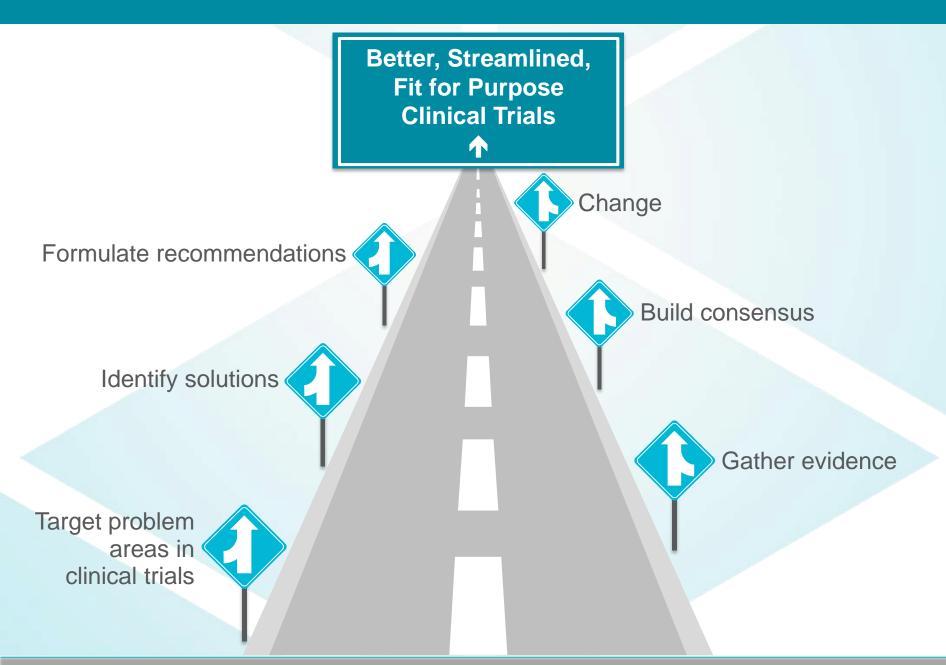
> Public-Private Partnership involving all stakeholders 60+ members



Portfolio of CTTI Projects

	Investigational plan	Study start up	Study conduct	Analysis and dissemination	Specialty areas
Completed projects	 Large simple trials Uses of electronic data 	Central IRBSite metrics	 Adverse event reporting IND safety Monitoring 		 Long-term opioid data
Current projects	 Patient groups and clinical trials Pregnancy testing QbD Trials based on registries Remote Clinical Trials 	 Central IRB advancement GCP training Informed consent Investigator turnover Recruitment and retention 	 Safety case studies IND safety advancement 	 State of clinical trials DMCs 	 Streamlining HABP/VABP trials Pediatric Antibiotic trials Unmet need in Antibiotic development HABP/VABP pilot study





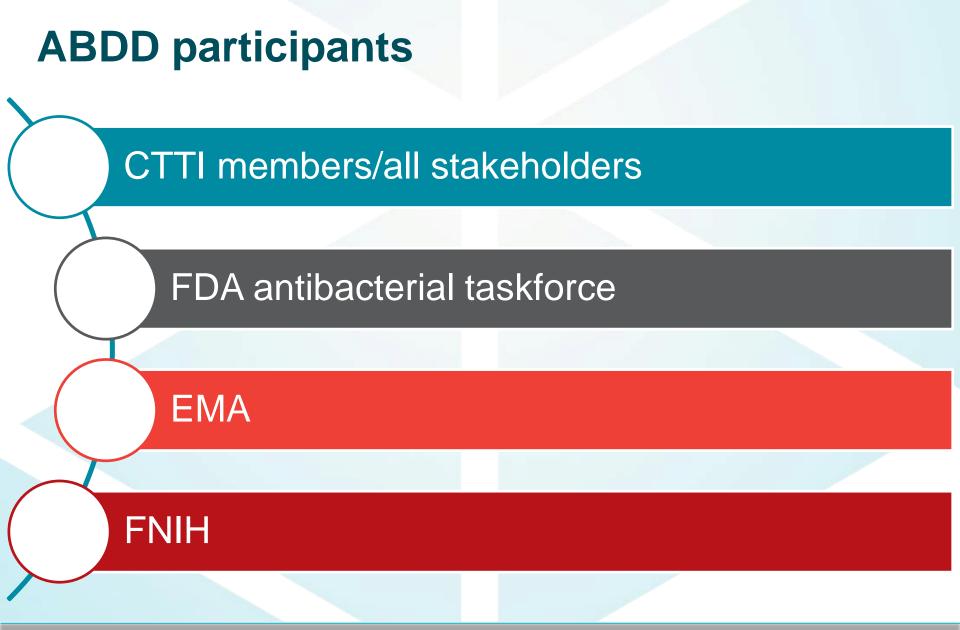


CTTI Program: Antibacterial Drug Development (ABDD)

Background:

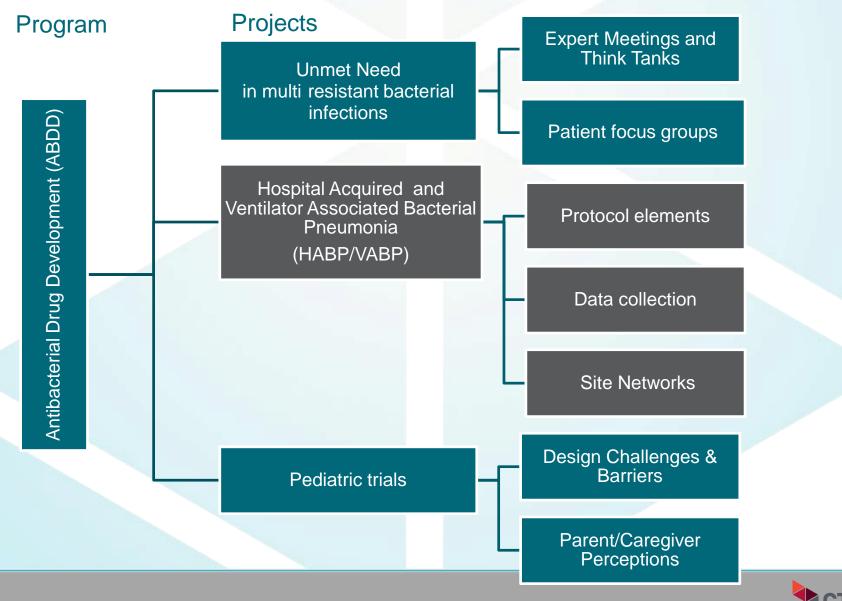
- Prevalence of antibacterial resistance continues to rise
- Pressing need for drug development in this area
- Resistant infections are a burden to society with serious consequences of morbidity and mortality and healthcare costs
- In 2012, FDA established a task force and engaged CTTI and other organizations to tackle this issue on several fronts







ABDD Program and Projects



Streamlining data collection recommendations

protocol elements recommendations

Add'l input from stakeholders

> Demonstration HABP/VABP Pilot study

Site Networks



Objective of Pilot Study

Pilot study Objective:

Conduct a study that will lead to improved HABP/VABP clinical trial feasibility

Today's Objective:

Determine the study design for the CTTI HABP/VABP pilot study



Thank you

- Thank you for participating!
- The discussion today will be audio-recorded so that we can accurately capture the meeting themes.
- No statements or opinions expressed during the meeting today will be specifically attributed to you.
- All CTTI meetings encourage open dialogue and discussion.



Interactive Discussion/Microphones

Please Do:

- Use microphone when speaking, identify yourself and organization
- Press the Center Button once and release to activate your microphone. When the button glows red, begin speaking
- Speak 6-8 inches from the microphone at a conversational volume
- Turn microphone off: when you have finished speaking, press button once
- For recognition to speak, please stand tent card on end
- If needed: Ask for help from Audio/Visual technician at the rear of the room

Please Don't:

- Hold down the button,
 - this will reset your device
- Leave microphone on when done speaking
 - only 3 microphones work simultaneously
 - Press the button for recognition to speak
 - the moderator will recognize individuals for questions whose tent cards are standing on end

